



LEUM 0 AND FULL YEA 2016 RESULTS PRESENTATION

The conference call does not replace the need to review the latest periodic/quarterly reports in which full information is contained, including forward looking information, as defined in the Israeli Securities Law, and set out in the aforementioned reports.

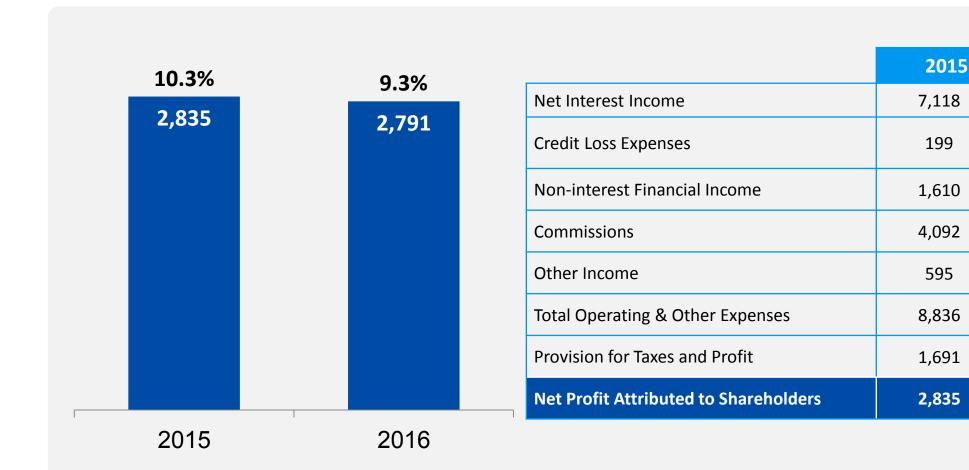
DISCLAIMER

This document and the information contained herein –

- 1. Has been prepared by Bank Leumi le-Israel B.M. (the "Bank") solely for the purpose of presenting the Bank's business;
- 2. Is provided to you solely for your information and may not to be copied, distributed or forwarded, directly or indirectly, in any form to any other person, nor published, wholly or partially, for any purpose;
- 3. Does not purport to be all-inclusive or to contain all the information that may be relevant in making any decision concerning an investment in the securities of the Bank.;
- 4. No representation or warranty, has been expressed or implied, and there should be no reliance on the accuracy, completeness, or correctness of any of the information or opinions contained herein. In particular, no representation or warranty is given as to any forward-looking information, which is based, inter alia, on forecasts of the future regarding various matters related to economic developments in Israel and abroad, and especially to the foreign exchange and capital markets, legislation, directives of regulatory bodies, the behavior of competitors, technological developments, personnel issues, etc. and is subject to uncertainty and changes in circumstances. Actual results may differ materially from those included herein due to a variety of factors. For more information on the meaning of forward looking information, we would refer you to the Bank's most recent published Consolidated Financial Statements;
- 5. Neither the Bank nor any of its employees or representatives shall bear any liability whatsoever (whether due to negligence or otherwise) for any loss or damage of any kind arising from the use of this document or its content or otherwise arising in connection with this document.
- 6. Does not constitute an offer or invitation to purchase or subscribe for any securities, nor does it constitute advice;
- 7. Should not form the basis of or be relied upon in connection with any contract or commitment whatsoever.



MAINTAINED HIGH NET INCOME AND ROE



NIS Billions



2016

7,526

(125)

1,282

3,967

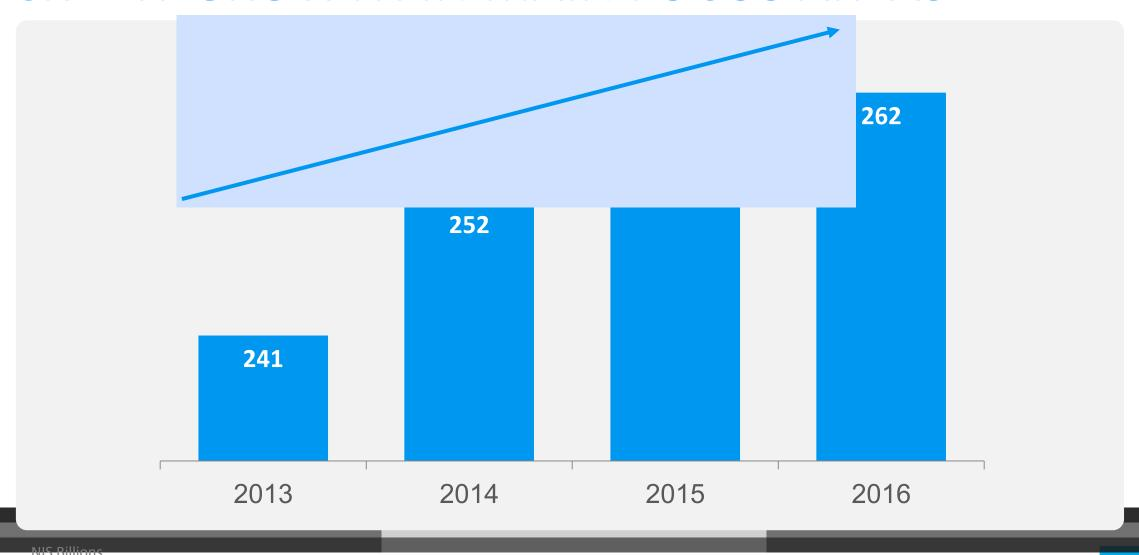
159

8,580

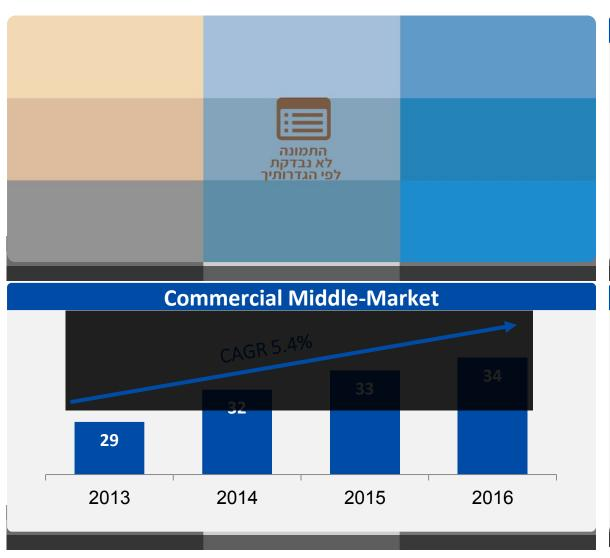
1,717

2,791

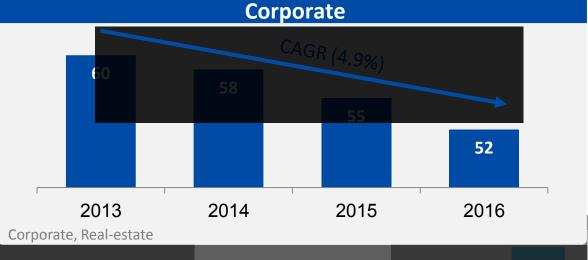
CREDIT GROWTH IN MAIN FOCUS AREAS



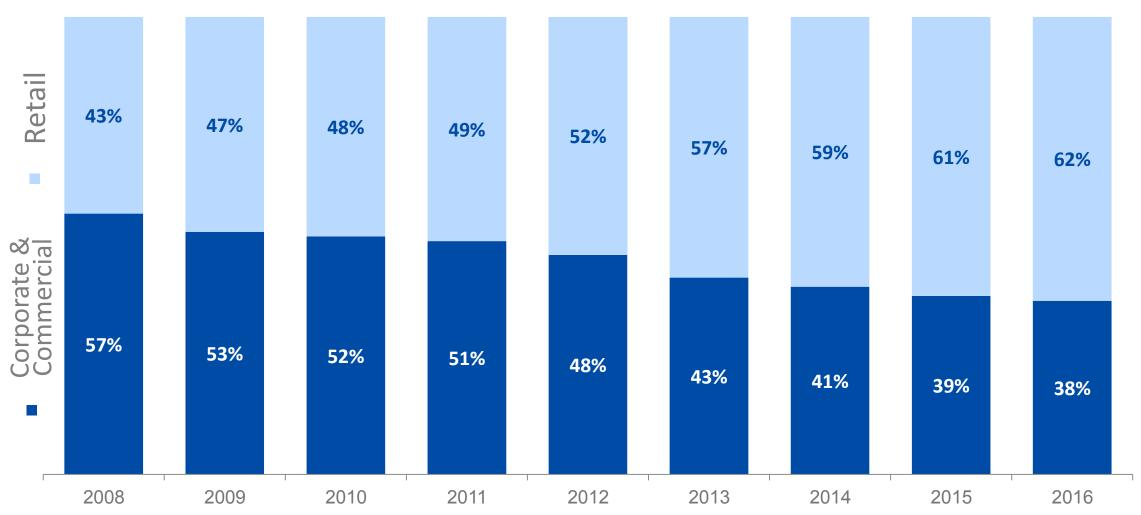
BANK'S CREDIT GROWS IN LINE WITH STRATEGIC FOCUS





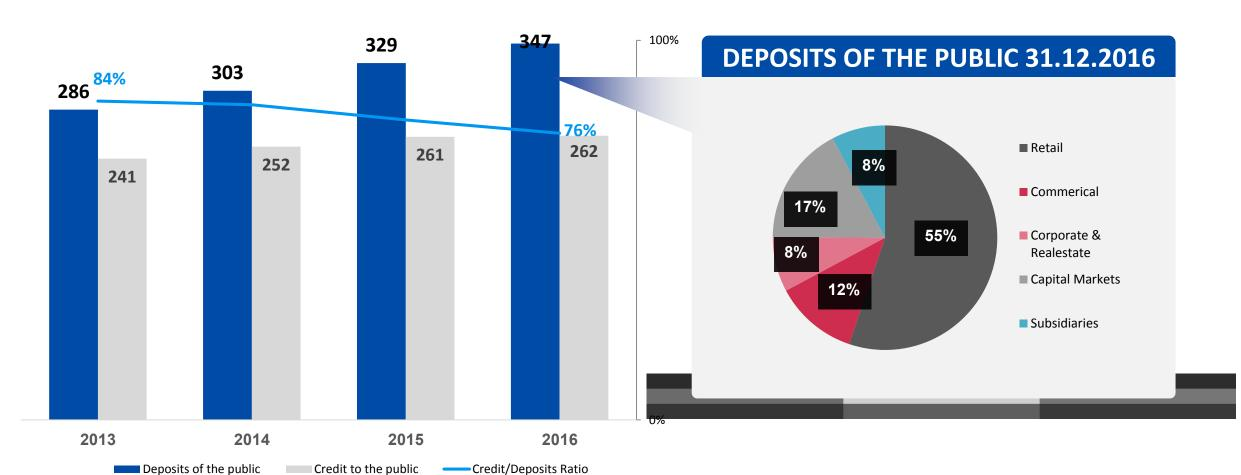


BANK'S CREDIT MIX TRENDS IN LINE WITH STRATEGY





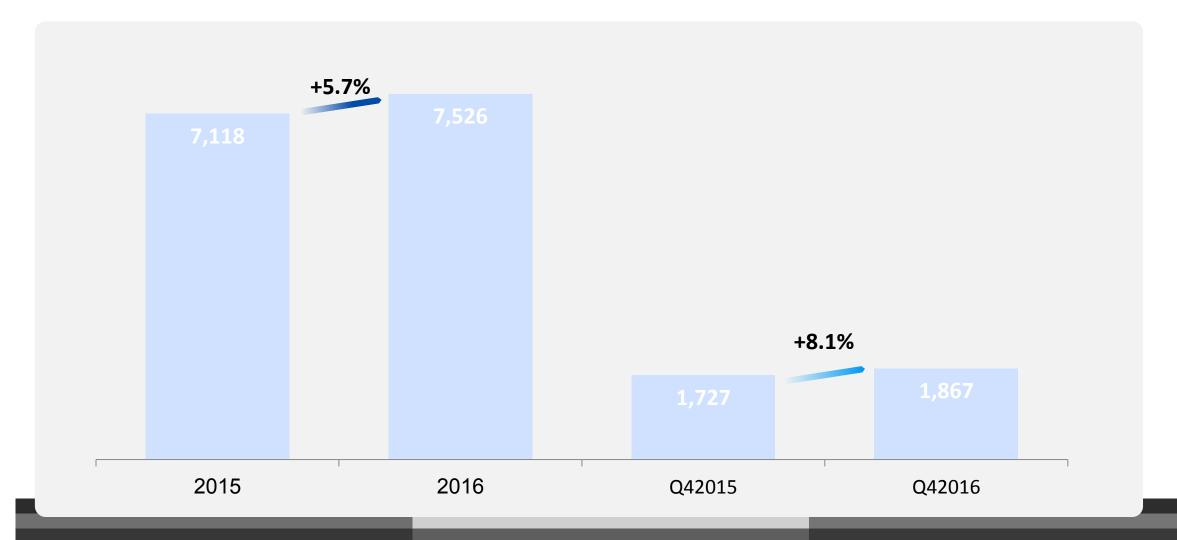
DEPOSIT BASE GROWING AND DIVERSE, LIQUIDITY FURTHER STRENGTHENED



NIS Billions, Credit to the Public, Net; Deposits of the Public, Net

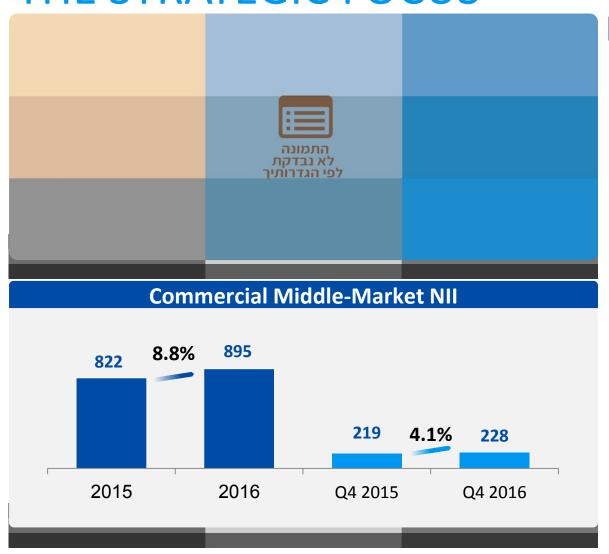


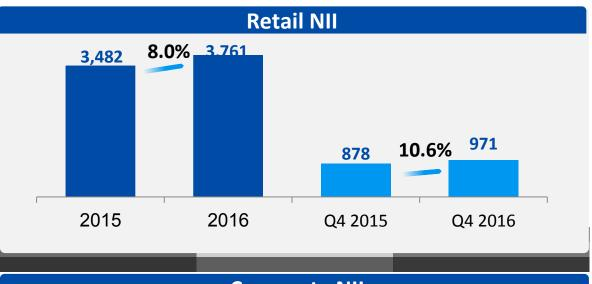
NET INTEREST INCOME INCREASES YEAR OVER YEAR





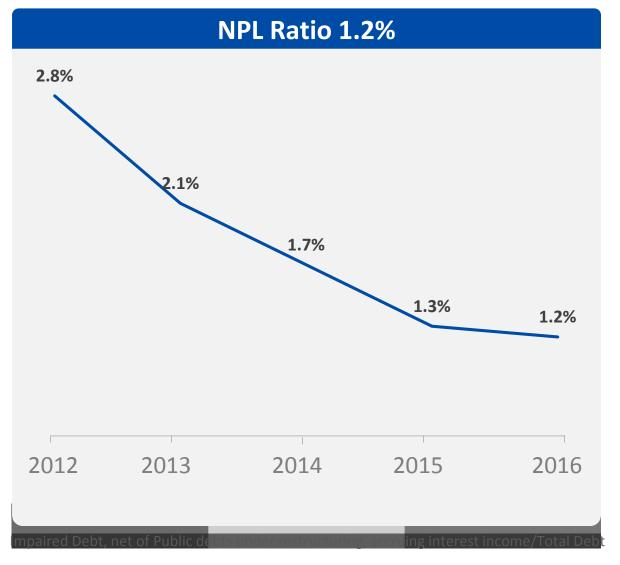
BANK'S NET INTEREST INCOME GROWS IN LINE WITH THE STRATEGIC FOCUS

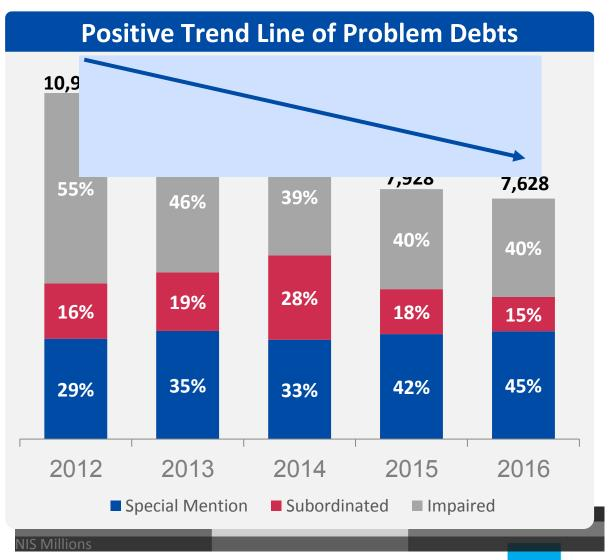




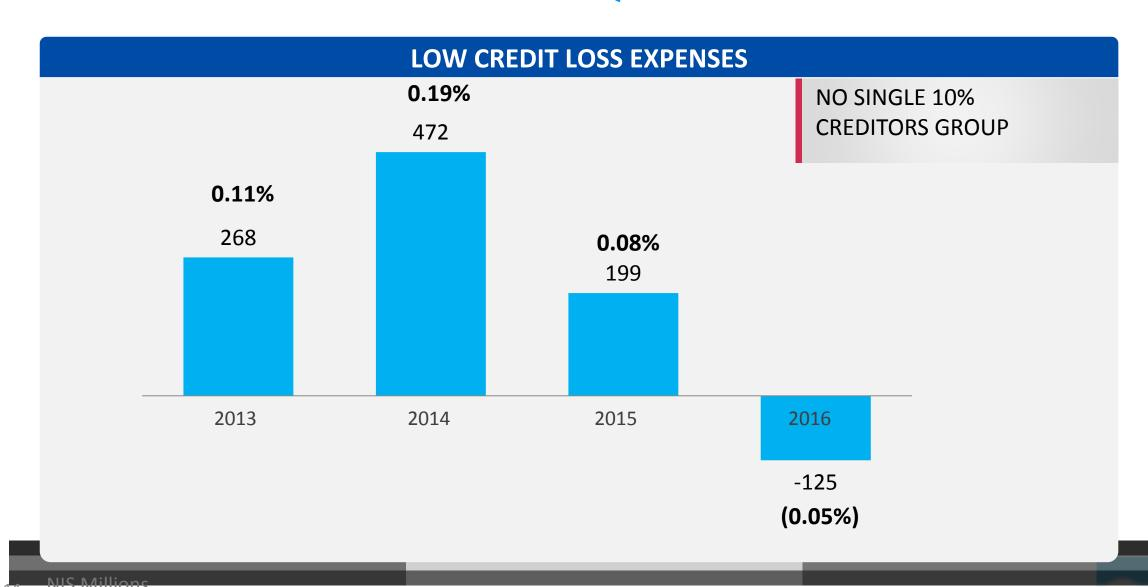


HIGH QUALITY CREDIT PORTFOLIO IN A NUTSHELL

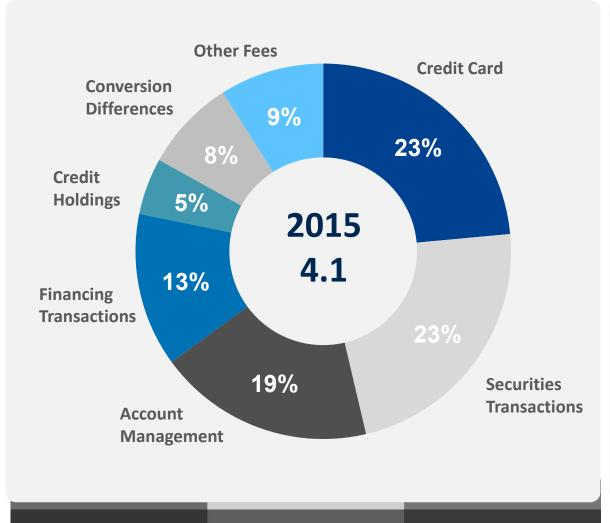


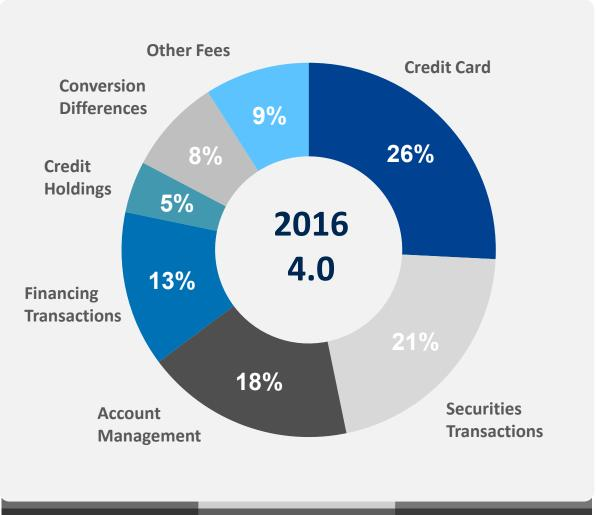


ANOTHER VIEW OF THE HIGH QUALITY CREDIT PORTFOLIO



DIVERSE AND STABLE COMMISSION REVENUE

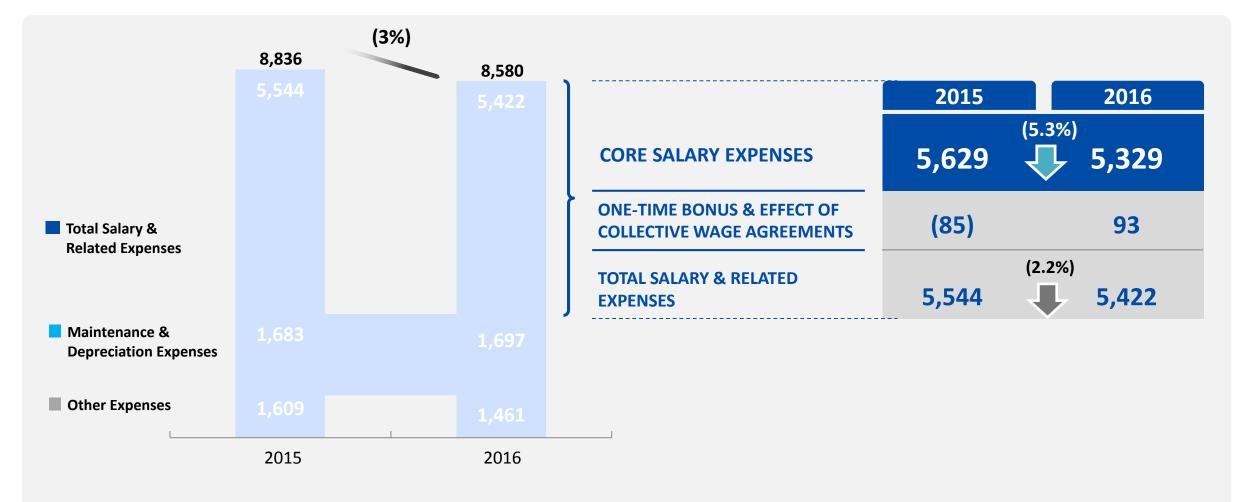






NIS Billions

OPERATING & OTHER EXPENSES REDUCED





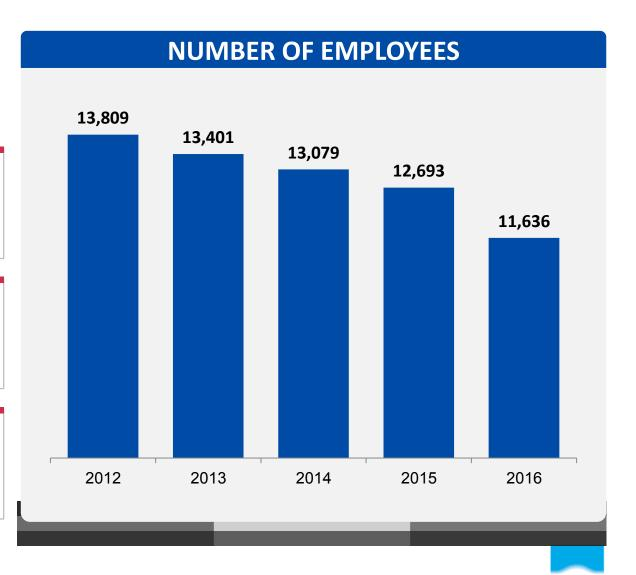
CONTINOUS STREAMLINING OF THE BUSINESS



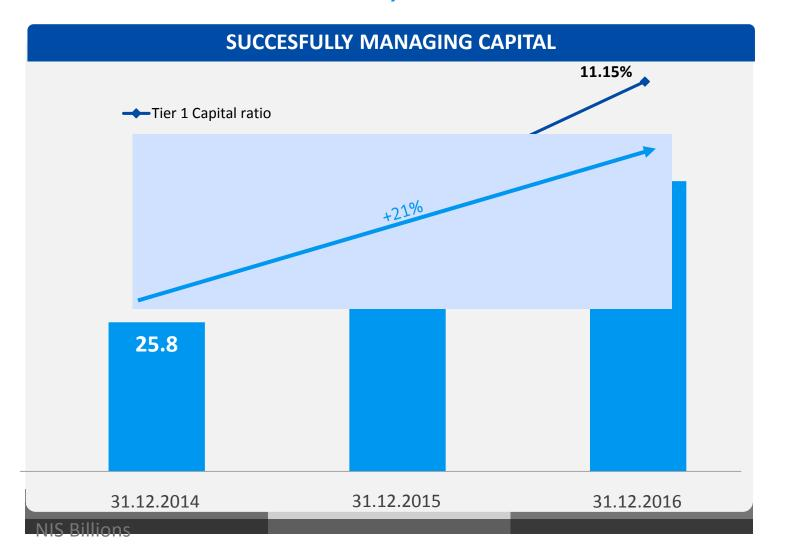
NUMBER OF EMPLOYEES REDUCED BY >1,000 YoY AND ~2,200 IN PAST 4 YEARS

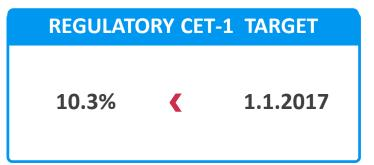
NATURAL RETIERMENT OF 630 DUE OVER NEXT 5 YEARS

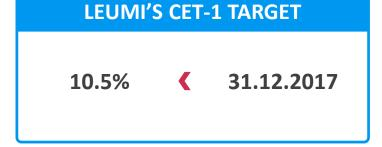
NATURAL RETIREMENT OF 1,700 DUE OVER NEXT 10 YEARS



SET FOR GROWTH, SUCCESFULLY MANAGING CAPITAL



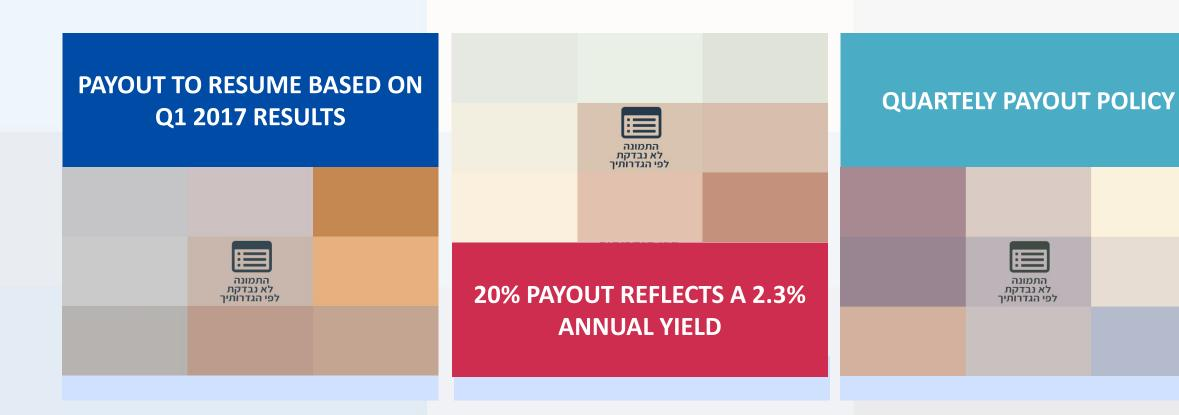








NEW DIVIDEND POLICY ANNOUNCED






2016 HIGHLIGHTS – BEARING THE FRUIT

- NEW DIVIDEND POLICY
- ONLY ISRAELI BANK TO HAVE FULLY RESOLVED U.S. ISSUE
- CONTINUED DEMONSTRATION OF HIGH ROE
- STRONG CREDIT PORTFOLIO DEMONSTRATING ONGOING HIGH QUALITY
- OPERATING EXPENSES TRENDING DOWN
- LEADING DIGITAL BANKING TRANSFORMATION IN ISRAEL, LAUNCH OF PEPPER







THANK YOU



APPENDIX

STRONG MACRO PROFILE – A POSITIVE FOR LEUMI

Strong Economic Growth – Positive for Leumi

Robust Demographic Fundamentals – Another "Plus" for Leumi

An Innovation Nation - Leumi Partnering in High-Tech Financial Services

Natural Resources (Water and Natural Gas)— One More Area of Leumi's Financing Expertise

Israeli Economy Enjoys Stability Indicators – A Positive Business Environment for Leumi

	2015	2016	E2017*
GDP, rate of change, real terms	2.5%	4.0%	3.4%
Current account surplus, % of GDP	4.6%	3.9%	2.5%
Government budget deficit, % of GDP	(2.1%)	(2.1%)	(2.6%)
Government debt, % of GDP	62.4%	60.5%	40.3%
Unemployment, Annual Average	5.3%	4.6%	4.5%
CPI, year-end change	(1.0%)	(0.2%)	0.5%-1.5%
NIS-USD, average exchange rate	3.89	3.84	3.65-3.85
NIS-EUR, average exchange rate	4.31	4.25	3.90-4.10
Bank of Israel average interest rate	0.1%	0.1%	0.0%-0.5%

Source: Central Bureau of Statistics, *Leumi forecast

